



International Switch Energy Case Competition

Energy poverty in South Sudan

Team members: Salma Khaled Shahwan- Abdelrahman Yasser Zaghloul- Aren

Mosad-Ahmed Shokry AbdEl Megeed Tawfik.

Team number: 133

Team name: ZAAS

Team leader: Salma Khaled Shahwan

Home Country: Egypt

Team mentor: Stephan Mutwari Muriuki



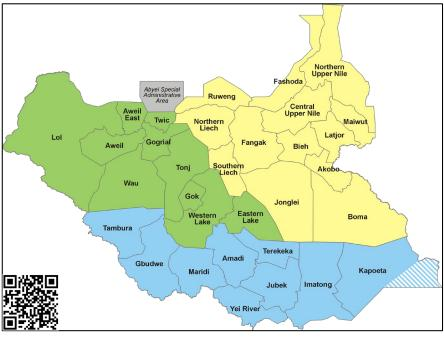


• South Sudan officially known as the Republic of South Sudan, is a landlocked country in east Africa. It is bordered to the east by Ethiopia, to the north by Sudan, to the west by the Central African Republic, to the southwest by Democratic Republic of the Congo, to the south by Uganda and to the southeast by Kenya. It has a population of 11.06 million, of which 525,953 live in the capital and largest city Juba.

It is o the It has

• The States of South Sudan were created out of the three historic former provinces (and contemporary regions) of Bahr El Ghazal (northwest), Equatoria (southern), and Greater Upper Nile (northeast). The states are further divided into 180 countries.





The 32 states of South Sudan grouped in the three historical provinces of the Sudan

Bahr El Ghazal

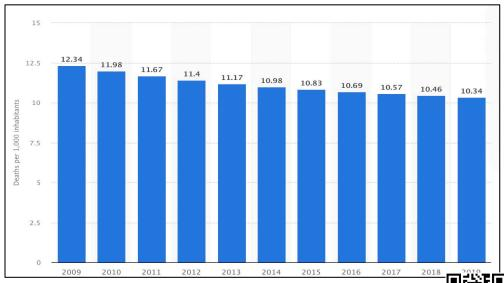
Equatoria

Great Upper Nile

- South Sudan is one of the world's most divided and unstable countries. Since achieving statehood in 2011, the country has plunged into **civil war (2013-15)** and become the scene of some of the worst human rights abuses on the African continent.
- South Sudan has probably the worst social and economic indicators in the world. It is estimated that over 70 percent of the population is illiterate, the mortality rate for children under five years old is 112 for every 1,000 children, and the maternal mortality is just over 2,000 for every 100,000 births. The ratio of physicians to the total population is alarming. For every 500,000 people there is only one physician. And shockingly, more than 90 percent of the population of South Sudan lives on less than \$1 per day.
- The state of infrastructure in Southern Sudan is also appalling. The communication and transportation networks in the region are incredibly poor. For a region with 619,700 sq km, Southern Sudan has less than 50 km of paved roads. This is possibly the worst in the world.







Death rate from 2009 to 2019(in deaths per 1,000 inhabitants)

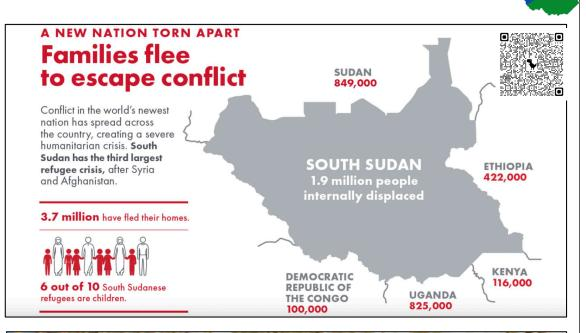


- Lack of security in rural areas and violence against foreigners are also commonplace in the region. There are regular reports of murders of businessmen and women from neighboring Kenya and Uganda. Human rights abuses are also rampant and there is low freedom of press enshrined by a media law with stringent licensing requirements.
- Like many other African countries, South Sudan is also rich in natural resources, especially oil. While this could be a great opportunity for Southern Sudan, it is also a major challenge for the country. About 85 percent of Sudan's oil output is located in South Sudan and, according to the 2005 agreement, oil revenues shall be shared equally between North and South Sudan. The country also has large deposits of minerals, such as gold, copper, iron ore and zinc chromium, and game parks with diverse flora and fauna for tourism. There is also an abundance of forest reserves and fertile land watered by the Nile River.



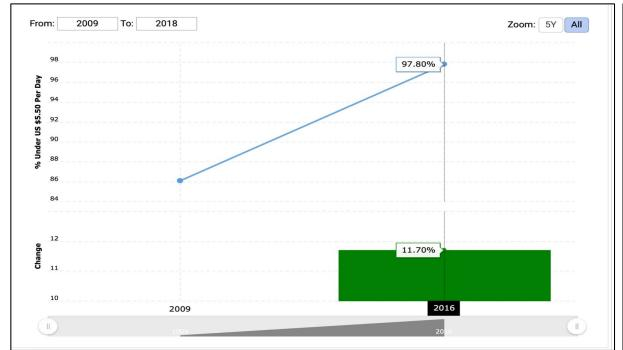


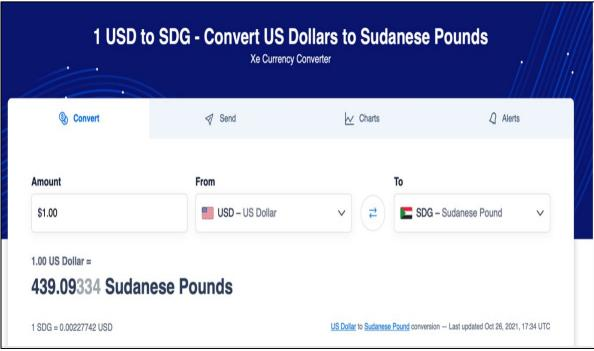
- Political conflict, compounded by economic woes and drought, has caused massive displacement, raging violence and dire food shortages. Over seven million people about two thirds of the population are in need of aid, including around 6.9 million people experiencing hunger.
- Food security is expected to deteriorate more, with 7.7 million people estimated to face crisis levels of hunger with the onset of the July to August lean season, the period of time between harvests when food stores are low.
- The ongoing conflict and insecurity have pushed millions to the brink of starvation for years. In 2017, famine was declared in two counties in South Sudan, and famine has remained a persistent threat since. Without peace and consistent humanitarian access, another famine this year is likely.
- As for the natural gas: Neither Sudan nor South Sudan produces natural gas for commercial use or domestic consumption. Natural gas in Sudan is mostly flared or reinjected into associated oil fields.





- Income poverty in South Sudan was reported at 0.33333 in 2020, according to the World Bank collection of development indicators, compiled from officially recognized sources. South Sudan Income poverty actual values, historical data, forecasts and projections were sourced from the World Bank on October of 2021.
- In 2016, poverty rate at national poverty line for South Sudan was **76.4** %. Between 2009 and 2016, poverty rate at national poverty line of South Sudan grew substantially from 50.6 to 76.4 % rising at an increasing annual rate that reached a maximum of **19.06**% in 2015 and then decreased to **16.46**% in 2016.





- Energy Consumption: Domestic consumption of petroleum products grew rapidly with increased industrialization, car ownership, and access to electricity in the 2000s; however, the persistent instability in both states has dampened consumption. Lower production levels during the past few years have led to an increase of imported petroleum products to meet shortfalls in domestic demand, which had been traditionally met by domestically refined crude oil.
- South Sudan has one of the **lowest electrification rates in the world**. Those connected to the power network experience frequent blackouts or forced load shedding, making citizens rely on standby generators to meet energy needs.

| Electricity | total | South Sudan per capita | USA per capita |
|-----------------|----------------|------------------------|-------------------|
| Own consumption | 391.80 m kWh | 35.00 kWh | 11,842.76 kWh |
| Production | 412.80 m kWh | 36.88 kWh | 12,428.52 kWh |
| | | South Sudan | USA |
| Crude Oil | Barrel/day | per capita | per capita |
| Production | 150,200.00 bbl | 0.013 bbl | 0.033 bbl |
| Export | 147,300.00 bbl | 0.013 bbl | 0.004 bb |



Egypt has been steadily upgrading its relations with South Sudan in a range of fields from agriculture and irrigation to construction and security cooperation. Egypt is the important investor in South Sudan, so we are going to take a loan about 100,000\$ to start our project. After a year, we will return the money to Egypt. (300K)

Solutions Plan



Biogas Generating System

Build a biogas generating system that generates electricity from cattle's dung. In addition to producing biogas and fertilizer.

Solar Photovoltaic Power Plants

Build a solar photovoltaic power plant to generate electricity in an efficient way.(20% more efficient than biogas)

Improve Quality of Life Project

Build most of the necessity of the country such as clinics, schools, water plant and houses from the profit of previous projects to provide a better quality of life in South Sudan.

I- Biogas Generating System

•••



a) Procedure Info and System Diagram.

Cows produce 29.5 kg dung daily

Each family in South Sudan has average of 3 cows.

Tanks will be located for families to fill with cow's dung.

It will be then delivered to the biogas generator.

Electricity will be given to 40 houses. (1.25kW per house)

Electricity, biogas and solid fertilizers will be produced.

Biogas generator takes up to 1 ton of waste daily.

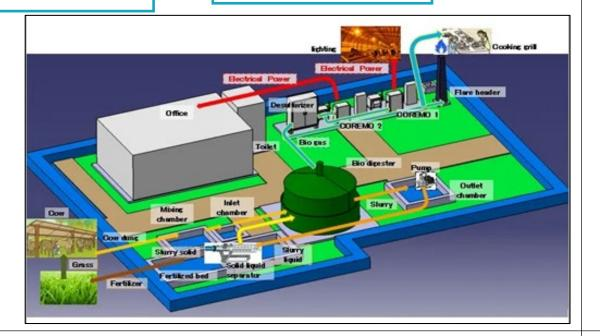
12 families (72 members) will be part of the project.

4....

•

11m³ biogas will be given to the families helping in the procedure.

Solid fertilizer and remaining biogas will be sold for profit.



I- Biogas Generating System



b) Site Biogas Generating System Cost Analysis in Dollar:

| Digester Tank | 2 Gas SS Vertical Desulfurizer Generator 14667.94 5000 | | Generating System | Shipping Estimating 100 kg | Storage tanks | Transport | | | |
|------------------|--|------|----------------------|----------------------------------|---------------------|------------------------|--|--|--|
| 24002.08 | 14667.94 | 5000 | 26668.98 | 2000 | 90 dollar / tank | 100 dollars / month | | | |

| No of cows | Cows dung produced (kg/day) | Produced biogas m^3/day | Electricity from 2 engines | Fertilizer |
|------------|-----------------------------------|----------------------------|----------------------------|------------|
| 30-40 | 900 | 40 | 60 kw/day | 200 kg/day |

| Once cost | Fixed total cost / month | Total cost | Fertilizer selling cost | Biogas selling cost | Total revnue | | | | |
|-----------|--------------------------|------------|--|--------------------------------|----------------------|--|--|--|--|
| 72,609 | 7000 | 81,609 | 661 dollar / day 20,491 / month | 3,480/day 104,400 /month | 124,800 per month | | | | |

c) Extra Data for Cost Analysis:



No of worker s 10-20

0.12\$/ liter bioga s

1\$/
pound
fertiliz
er

d) Project Timetable:



1-3 months install at-ion 1-2 months testing (demo)

10-12 months in total

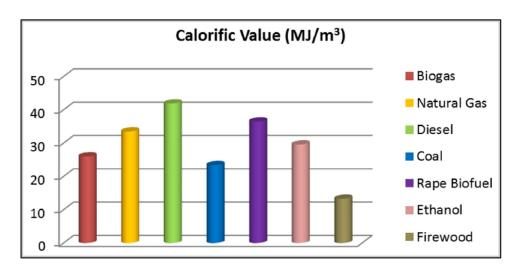
e) Project Location:

Warrap, South Sudan Population of 972,928



f) Sustainability and Safety of biogas:

- Biogas is renewable, as well as a clean, source of energy. Gas generated through bio digestion is non-polluting; it reduces greenhouse emissions (i.e., reduces the greenhouse effect).
- The by-product of the biogas generation process is enriched organic digestate, which is a perfect supplement to, or **substitute for chemical fertilizers**, whereas commercial fertilizers contain chemicals that have toxic effects and can cause food poisoning.
- Biogas generators save women and children from the daunting task of firewood collection. **4.3** million people a year die prematurely from illnesses attributed to the household air pollution caused by the inefficient use of solid fuels for cooking.
- Waste collection and management significantly improve in areas with biogas plants. This in turn, leads to improvements in the environment, sanitation, and hygiene.





g) Comparison with neutral gas:

Neutral gas

Increase in cost to \$0.19 and predicted to continue increasing.

Harmful to the environment.

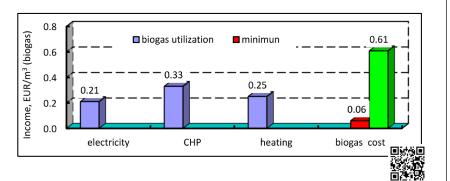
Available in limited amounts.

Biogas

Relatively cheap to produce.

Eco-friendly gas.

Available in unlimited amounts.



h) Comparison with countries producing biogas:

Other countries

Sells in average \$0.27 -\$0.33 per liter biogas.

Extra cost and difficulty for delivery to countries located in Africa.

South Sudan

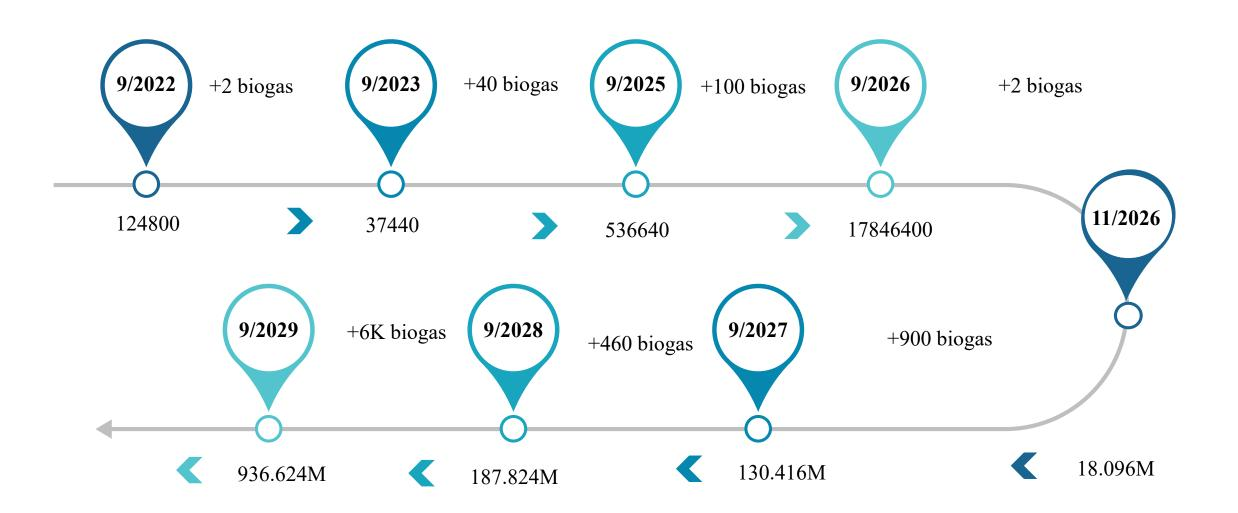
Sell for \$0.12 per liter biogas.

Less cost and difficulty for delivery to countries located in Africa.



In 2020 number of cows in South Sudan was higher than number of people.

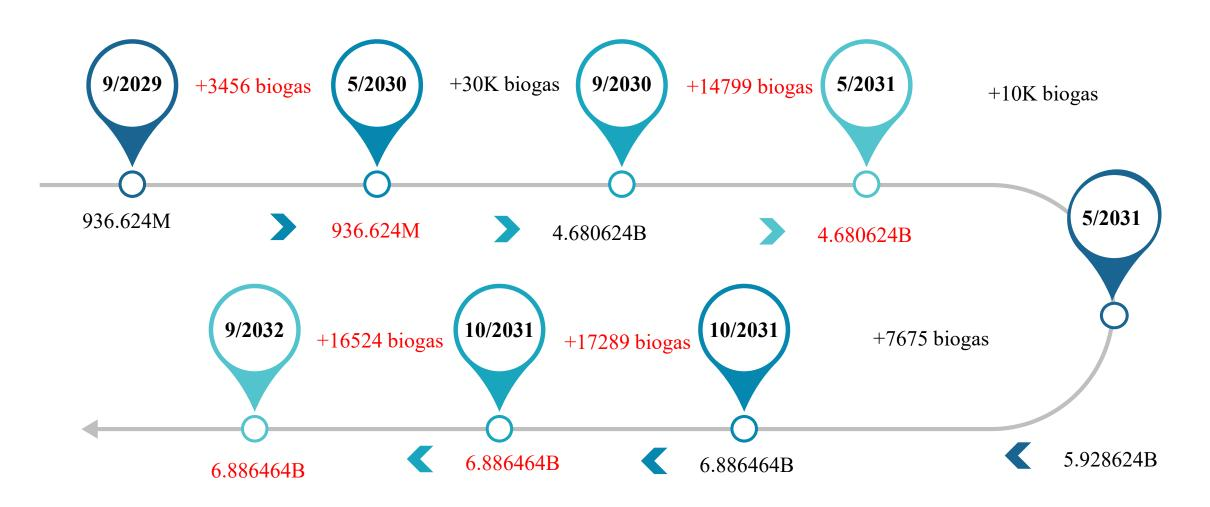
Biogas Timeline



Biogases without profit.Biogases with profit.

Biogas Timeline

- 1 biogas= 124800 \$
- 55180 \$ for profit and 52068 \$ for people.
- Therfore, total= 107248 biogas



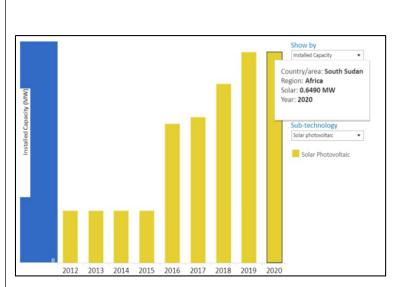


II-Solar Photovoltaic Power Plants

a) Solar in South Sudan:

It is sunny 83.6% of daylight hours. More than 10 hours of sunlight.

| City | Pajok |
|-------------------|-------------|
| Sunrise | 5:33 am |
| Sunset | 5:36 pm |
| Hours of daylight | 12:03 hours |





b) Project Finance:

For an hour of sunlight, this solar panel able to generate 250 Watts so for 10 hours of sunlight, a single solar panel produces 2500 Watt. With a budget of 1 million dollars (includes shipping) and a cost of 88.19\$ per panel, we can purchase 10000 solar panels which in return produce 25MWatts.

c) Project Time:

Installation time should be 4 months (+) or (-) 2 months as a tolerance range.

d) Project place:

The upper part of Western Bahr El Ghazal (Lol).

After building all the solar panals system (83684 systems), 1.14% of the area will be covered "1358.7 Km square".

II-Solar Photovoltaic Power Plants



d) Solar vs Nuclear vs Fossil Fuel



Renewable source of energy.

Cheapest fossil fuel alternative.

Safest source of energy to produce and use.

South Sudan is rich in sun hours.



Expensive fossil fuel alternative.

Dangerous and hazard energy to produce and use.

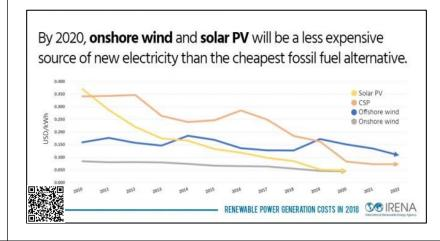
South Sudan is non-signatories in Participation in the Nuclear Non-Proliferation Treaty.



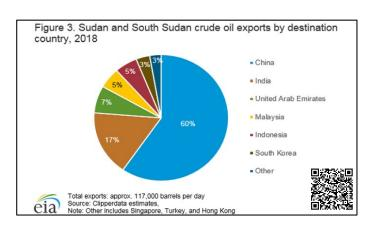
Available in limited amount.

Not sustainable source of energy.

South Sudan is working on several projects using fossil fuel (oil).







RenewSys Deserv 250W Solar Panel

RenewSys manufactures Solar PV Modules in a wide range of configurations and power outputs, to suit applications from small home lighting to utility scale mega power plants. The PV modules come in configurations of 60 cells. Module dimension: 1640mm x 990mm x 40mm

The RenewSys Solar Modules are manufactured on state-of-the-art equipment, and use certified components from world class suppliers. The three most critical components - EVA Encapsulant, Back sheet and Cell - are manufactured in-house, ensuring highest quality and reliability.

Why RenewSys Solar Modules?

- •IEC 61215, IEC 61730 and IEC 61701 certified.
- •UL 1703 certified.
- •CE Mark.
- •Proven Quality and Reliability regularly monitored through in-house Environmental Test Facility.
- •Rugged, built to meet the requirements of snow, wind load and harsh environments.
- •Come with 10 years workmanship warranty.



III- Improve Quality Of Life Project



a) Cost of basic community necessity in South Sudan:

| | Price/unit | Time |
|-------------------------|------------|--------------|
| House | \$521 | 2-3 months |
| Clinic | \$850K | 18-24 months |
| 25MW solar | \$1M | 6 months |
| Biogas Generator | \$100K | 9 months |
| K-12 School | \$130K | 11-24 months |
| 60 beds hospital | \$25M | 3-6 years |
| Water treatment system | \$160K | 7-8 months |
| Warehouse | \$2M | 6-8 months |
| Electric lines system | \$1.6M | 1-3 years |
| Sewer lines system | \$1.8M | 1-2 years |
| 150 beds large hospital | \$210M | 5-7 years |
| Pipelines system | \$430M | 18 months |
| 3 room apart | \$293K | 5-7 months |
| University | \$120M | 14 months |



The Project will start from Warrap then covering the rest of Bahr El Ghazal, moving to Greater Upper Nile then Equatoria, which are the three historical provinces of the country.

Water treatment system includes 130 units. (50000 LPH will be produced for each unit). The Warehouse extended to 100,000 sq.ft



30 Years Timeline Plan



Phase 1

| No of./year | Biogas Generator | Houses | Clinic | Solar Plant | School | Electricity lines systems | Small hospital | Warehouse | Sewer lines systems | Water treatment system | Pipelines systems |
|----------------|---------------------|--------|--------|----------------|--------|---------------------------------|-------------------|-----------|---------------------------|------------------------------|----------------------|
| 2022 | 1 | - | - | - | - | - | - | - | - | - | - |
| 2023 | 2 | 284 | 1 | - | - | - | - | - | - | - | - |
| 2024 | - | 233 | - | 2 | - | - | - | - | - | - | - |
| 2025 | 40 | 1765 | - | - | 14 | - | - | - | - | - | - |
| 2026 | 102 | 10821 | 9 | 6 | 30 | 1 | 1 | 1 | 1 | 1 | - |
| 2027 | 900 | - | - | - | - | - | - | - | - | - | 1 |
| 2028 | 460 | 3100 | - | 300 | 29 | - | 5 | - | - | - | - |

- Phase 1 covers the entire region Warrap
- Starting from 2027 even after 2051, the homeless people will be vanished.
- * Houses = Traditional mud houses. *Small hospital = 60 beds. *School = 250 students. *Plan include the start of building not the end.



30 Years Timeline Plan



Phase 2

| No of./year | Biogas Generator | Houses | Clinic | Solar Plant | School | Electricity lines systems | Hospital | Warehouse | Sewer lines systems | Water treatment systems | Pipelines systems |
|----------------|---------------------|--------|--------|----------------|--------|---------------------------------|------------------------|-----------|---------------------------|-------------------------------|----------------------|
| 2029 | 6000+3456 | 97723 | 50 | 649 | 300 | - | 20/small | - | - | - | - |
| 2030 | 40000+ 14799 | 12400 | - | 1493 | 4 | 5 | 13/large | 5 | 5 | 5 | 5 |
| 2031 | 7675+ 17289 | 64096 | 55 | 19500 | 310 | 5 | 23/large + 25/small | 5 | 5 | 5 | 5 |
| 2032 | 16524 | 66489 | 60 | 61284 | 320 | 4 | 15/large+ 30/small | 4 | 4 | 4 | 4 |

- 3456 of the biogas will be fully used for the city of Warrap. 14799 biogas w
- **14799** biogas will be fully used for Bahr El Ghazal.

• **16524** biogas will be fully used for Equatoria.

- 17289 biogas will be fully used for The Greater Upper Nile.
- 12400 Standard number of houses every year in Bahr El Ghazal for increasing population and it will be 37200 every year for increasing population in South Sudan; starting from year 2032 till 2051.
- 2029 (start working in Bahr El Ghazal), 2031 (start working Equatoria), 2032 (start working in The Great Upper Nile)
- In 2032, solar plants had been built to cover the needs of citizens even after 2051. (standard average of a citizen: **1561** kwh/year)
- Biogas was provided to all citizens in 2032, and an average of 153 liters of biogas were saved.

Phase 3



From 2033 to 2047:

- Start replacing their regular hut houses by building with three rooms' apartement (no. of apartements: 3378824).

 Note: each building will consist of 10 floors, and 5 apartements for each floor. (50 apartement per building, total 67577 buildings).
- 10918 schools were built. (enough to 5M students)
- 515 large hospitals were built. (44 beds per 10000 persons, high human care)
- 2000 clinics were built.

Phase 4

From 2048 to 2051:

- Starting my marketing to the country to attract the investors to invest in the country, as: cars, companiesetc.
- Make sure that every work is done in an advanced way in the country.
- The roads should be paved for the cars to move easily.
- 25 universities will be built.




Extra Details

- Most of the people suffer from lack of food and work. So, they were involved in the reconstruction of the country. The citizens will join the workers then, they will be able to farm some food.
- Solar panals and Schools icludes services, and a fixed salary to the workers.
- Pipelines, water treatment system, warehouse, sewer lines and electricity lines are scaled to Warrap then, we took a ratio to build it in the three historical areas.
- Starting from 2034, the number of schools will be 20000 schools and the cost will be 1.2B dollar/year.
- Starting from 2033, the GDP will be 82.637B dollar, and it increase to 20 times from GDP of South Sudan in 2020 (4.07B)

Solution Results





Energy

Will increase access to electricity by from 6.25% in 2019 to 92% in 2051.

Health

In 2051, the health care centers will increase 10 times to the numbers of health cares in 2019 (272).

Quality of Life

Build 15 pipelines, water treatment, sewer lines, electricity lines and warehouses.

Education

Provide education to the 5 million students by building 20,000 schools and 25 universities.



Buildings Summary

Note: warehouse were built to store the water treatment plants

| Biogas | 107248 | University | 25 |
|---------------|------------------------|----------------------------------|----|
| Solar Systems | 83684 | Pipelines Systems | 15 |
| Apartements | 3378824 | Swer lines Systems | 15 |
| Schools | 20000 | Electricity Lines Systems | 15 |
| Hopitals | 180 small 566 large | Water treatment systems | 15 |
| Clinics | 2175 | Warehouses | 15 |

Behind the scenes

| \$8504 8-21-2 1 | | | | 1 | of \$ salar | | 1 | Constraints of the constraints o | 15000 | 20 mm | 46750 Glav | 153 | | . Territa | | | | | | | | | 69 | | 1000 | | 1000 | 13/3 | |
|--|------------|-----------------|---------|-----------------|-----------------------------|----------------------|-----------------|--|--------------|---|-------------|-------------|-------------|-----------------|-------|-----------|-------------|------------|------------|-----------|----|---------|----|-----|----------|-----------|------|------|--|
| \$1 in south | Short | bulling start. | 2 solor | | ut severille | | 5 small hatal | | | Finish Color | | | | | | | | | | | | 69 | | | 69 | | | | |
| at \$100 K 9 month | | AUSES STORE | | <9 st | at elective | | Short 2) and | | | 4 pipes lives | | | | | 49 | | | | | | | | | | | | | | |
| 2000 we hove \$500 K 2 | | | | | | | | | | 16 16 24 begas 16 16 solar 7075 begas | | | | | | | | | | | | | | | | | | | |
| 4 - 200K | | | | | | | | | | 11. 10095 | | | | | | | | | | | | | | | | | | | |
| 2 SIZEM 11 to 24 Margo 12 Labor 12 Labo | | 109 | - Fi | mished clinic S | to fusernia | | | | | | | | | | | | | | | | | | | | | | | | |
| 1802 KISM 370 BOYERS CHI | | lection | | | tart 5 s. hr tart 2 bigs | | | | | | | | Cq | | | | | | | | 69 | | | | | | | | |
| Sent Ell 1977 HAR MIKE Charles 3 | | | | 49 | | | | | | | | | | | | | | | | | | | | | | | | | |
| or sound to boulders followed or sound to the King of | | | | | | | | | | | | | | | | | | | | | | | | h | h | | | | |
| huse looksaft & M 648mally | | | | with mise * | finishsahal | | | | flaith house | | | | finish hose | | | | | | | | | | | | | | | | |
| . \$ 1. Smiller 2to Zyear | | | | | | | | | | | | | | | | | | | | | | | 69 | | | | | | |
| rline \$1.8 mi 12 2 year 4 | | lection co | | | | | | | | | | | | | | | | | | | | | | | | | | | |
| 29 M Bowhers Hill 12-28 | | | | | | | | | | | | | | | | | | | | | | | | | | | | | |
| us lines \$430 M Max 18 mile | Field | hel house Fini | ch huse | | | | | | | 4 First 1479119 | | | | | | | | | | | | | | | | | | | |
| of the Eastern Fill (1202) for your December | | | on most | | | | | | | | | | | | | | | | | | | | 69 | 69 | | | | | |
| the will gratef from our op 5 | | 11 4 | 9 | 49 | | | | | | | | | | | | | -9 | | | | | | | | | | | | |
| Bir dilaid | 6 | ollecting | | | | | co | | | | | | | | | | | | | | | | | | | | | | |
| 2029 Bay oldward 4,813 14,000 a 4,22 | | | | 1.872M | | | Finish Media | 2 | | | | Finish Clar | | | 1 1 1 | | | | | | | | | | | | | | |
| Greeter poile 45.62 | | | | start 14 solul | | | halfinish hasel | 4 | | | | | | | | | | | | | | | | (9 | | 0 | | | |
| 4.320 m thicker Ell 1920 6 | | | c9 1 | SBA bomise | | | | | | | | | | | | | | | | | | | | | | 09 | | | |
| even with 15th layers with mile may many | | | | | | | | | | | | | | | | | | | | | | | | | | | | | |
| he backe of any 145% of the later was | | | | | | | Finish solor | | Fred 7FC | or liss hospital | | | | | | & Michael | + Finishaip | finish a.p | Flaish a.p | finisha.p | | Flashop | | | Finishaf | FAISH a.A | | | |
| dy coras coulding to began. | | | | | | | | | | or lives hospital | | | | TIPESA OFFICIAL | | | | | | | | | | | | | | | |
| 3 to + 3 ap = 12400 7 | | | | | | | | | | | | | | | | | | | | | | | | (A) | | | | | |
| 4790 master and beindested at 1 | | | | | | | | | | | | | | | | | | | | | | | | | | | | | |
| 5 large mind? Znahaji witan ligurial Juli nase witan Later | | | | | | | | | 14799 bi | grs Rish Might | *FINISH 534 | | | | | | | | | | | | | | | | | | |
| town for algorith | | | NOR SON | | state will not start A side | | | | | | | | | | | | | | | | | | | | | | | | |
| 200 10\$ Softers the 17112 8 | | | | | | | | | | | | | | | | | | | | | | | | | | | | | |
| Contrate in the same on the time | | | | | | | 1-12 | | | | | | | | | | | | | | | | | | | | | | |
| 16524 light Extracting 1988 | chat was d | to New tret | | Baden | | \$1228 c First 90 | 192m 78249 | | | | | | | | | | | | | | | | | | | | | | |
| | of ABbylas | of 2 new biggs | | | | 44 | 1721 1001 1 | stort 1 Pi | lings - | | | | | | | | | | | | | | | | | | | | |
| 9 | 124800 1 | Earl bu. | | | | | | stor2 1616 | | | | | | | | | | | | | 7 | | | | | | | | |
| Andreat (summed\$293Y 5+7mm) | | 45 rouse | | | | | | | | | | | | | | | | | | | | | | | | | | | |
| | | | | 123 | Engl. a. | | | | | | 7.0 | | | | | | | | | | | 1 | | | | | | | |
| the want technique of to entrol | | | | | Finkly wife | - The | | | | | | | | | | | | | | | | | | | | | | | |
| 6 H w towns 6 11 1/234 10 | 124800 | | | | | | | | | | | | | | | | | | | | | | | | | | | | |
| # 37000 No more everyon 10 # 56% in tenders to 11269 | | | | | | | | | (4 | | | | | | | | | | | | | | 69 | | | | | | |
| # 11 m trainer till 1/236 | | collecting | | 1 | | | | | a) Find | | d Fad | | 1 | | | | | | | | | - | | | | - | | | |
| * 11 . M 11 1/2027 * 11 11 11 11 1/2038 | | Finish bur hoss | | Tong with | g fish cho | | | Finish to | 7 1 | ched frish solo | | alter | | | | | | | | | | | | | | | | | |
| | | | | | | | |) CA | | | | | 69 | | | | | | | | C9 | | | | | | | | |

Thank you

